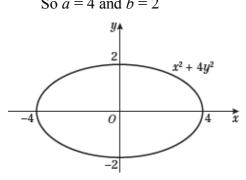
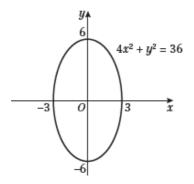
## Conic sections 2 3A

**1** i a 
$$x^2 + 4y^2 = 16 \implies \frac{x^2}{16} + \frac{y^2}{4} = 1$$
  
So  $a = 4$  and  $b = 2$ 

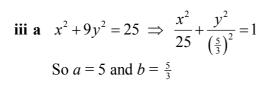


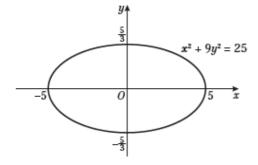
**b** Parametric equations  $x = 4\cos\theta, y = 2\sin\theta$ 

ii a 
$$4x^2 + y^2 = 36 \Rightarrow \frac{x^2}{9} + \frac{y^2}{36} = 1$$
  
So  $a = 3$  and  $b = 6$ 



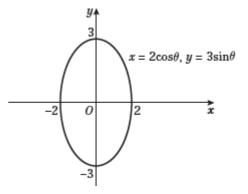
**b** Parametric equations  $x = 3\cos\theta, y = 6\sin\theta$ 



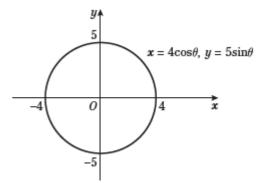


**b** Parametric equations  $x = 5\cos\theta, y = \frac{5}{3}\sin\theta$ 

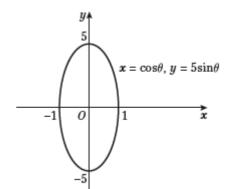
**2** i a  $x = 2\cos\theta, y = 3\sin\theta$  $-2 \le x \le 2; -3 \le y \le 3$ 



- **b** a = 2 and b = 3, so the Cartesian equation is  $\frac{x^2}{2^2} + \frac{y^2}{3^2} = 1$
- ii **a**  $x = 4\cos\theta, y = 5\sin\theta$  $-4 \le x \le 4; -5 \le y \le 5$

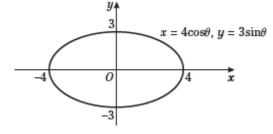


- **b** a = 4 and b = 5, so the Cartesian equation is  $\frac{x^2}{4^2} + \frac{y^2}{5^2} = 1$
- iii a  $x = \cos \theta, y = 5 \sin \theta$  $-1 \le x \le 1; -5 \le y \le 5$



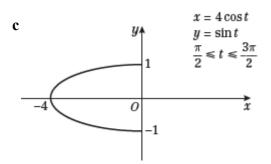
## **Further Pure Mathematics 1**

- 2 iii b a = 1 and b = 5, so the Cartesian equation is  $x^2 + \frac{y^2}{5^2} = 1$ 
  - iv a  $x = 4\cos\theta, y = 3\sin\theta$  $-4 \le x \le 4; -3 \le y \le 3$



- **b** a = 4 and b = 3, so the Cartesian equation is  $\frac{x^2}{4^2} + \frac{y^2}{3^2} = 1$
- 3 a Clearly P has coordinates  $(a\cos\theta, a\sin\theta)$ and Q has coordinates  $(b\cos\theta, b\sin\theta)$ . Then by definition  $R = (b\cos\theta, a\sin\theta)$ .
  - **b** Since  $\cos^2 \theta + \sin^2 \theta = 1$ , we have that the locus described by *R* as  $\theta$  varies from 0 to  $2\pi$  is  $\frac{x^2}{b^2} + \frac{y^2}{a^2} = 1$

This is the equation of an ellipse.



## Challenge

The matrix of a rotation of 45° anticlockwise is

$$\begin{pmatrix} \frac{1}{\sqrt{2}} & -\frac{1}{\sqrt{2}} \\ \frac{1}{\sqrt{2}} & \frac{1}{\sqrt{2}} \end{pmatrix}$$

If we apply this to the general vector  $\begin{pmatrix} a\cos\theta\\b\cos\theta \end{pmatrix}$ 

we get 
$$\begin{pmatrix} \frac{a}{\sqrt{2}}\cos\theta - \frac{b}{\sqrt{2}}\sin\theta\\ \frac{a}{\sqrt{2}}\cos\theta + \frac{b}{\sqrt{2}}\sin\theta \end{pmatrix}$$

Then we can compute:

$$\frac{(x+y)^2}{2a^2} + \frac{(x-y)^2}{2b^2} = \frac{(a\sqrt{2}\cos\theta)^2}{2a^2} + \frac{(-b\sqrt{2}\sin\theta)^2}{2b^2}$$
$$= \frac{2a^2\cos^2\theta}{2a^2} + \frac{2b^2\sin^2\theta}{2b^2}$$
$$= \cos^2\theta + \sin^2\theta$$
$$= 1$$